NRO882





Item no. NRO882-1001

General Product Information

Dimensions LxWxH 3118x512x397 cm

Age group 4+

Play capacity (users) 2

Colour options









1/1/1

Children absolutely love playing on the Double Cableway! Anyone can play on the cableway due to its length and supportive seat and handhold. The thrill of gliding through the air makes children want to play on the cableway again and again. The feeling of weightlessness and the swooshing through the air, helps develop spatial awareness skills as well as the

child's understanding of gravity, space and speed. Social skills are trained as children diligently hand back the seat to the next user in line. The running and pulling involved in this trains the child's cardio as well as upper body muscles. All in all, the large cablewayis an asset of play that unites generations and abilities as there is some wayfor almost

everyone to use it.

**NRO882** 







The steel surfaces are hot dip galvanised inside and outside with lead free zinc. The galvanisation has excellent corrosion resistance in outside environments and requires low maintenance.



The special designed seat is made of a stainless-steel insert covered with a soft layer of PUR rubber. The seat is impact tested to fulfill all global playground standards and the rope has an ergonomic handhold of a 60cm long moulded on PUR rubber handle.



Item no. NRO882-1001 Installation Information Max. fall height 125 cm Safety surfacing area 182,1 m2 Numbers of installers (persons) Total installation time 20.7 Excavation volume 13,01 m3 Concrete volume 4,03 m3 Footing depth (standard) 100 cm 928 kg Shipment weight Anchoring options In-ground

<b>Warranty Information</b>	
Robinia wood	15 years
Hot dip galvanised steel	Lifetime
PUR components	10 years
Cable	10 years
Spare parts guaranteed	10 years



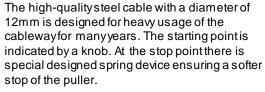
All Organic Robinia products by KOMPAN are

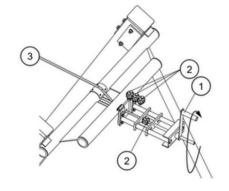
made of 100% Robinia wood from sustainable

supplied with FSC® Certified (FSC® C004450)

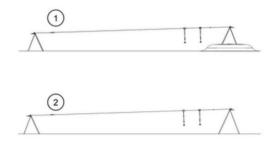
European sources. On request it can be

Robinia wood.





The steel cable 3 is tensioned by a special designed device. By turning the handle 1 the steel cable can be tensioned according to instruction in a safe way. After tensioning the cable is locked by three clamps 2. The tensioning device can also be used for adjustment during annual inspections.



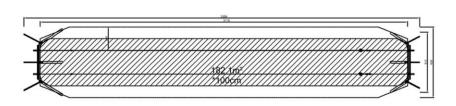
KOMPAN cableways are available for flat or natural sloped surroundings and for surface or in-ground installation. Further the cableways can be supplied with one or two cables for children to ride together in friendly competition.







\* Max fall height| \*\* Total height| \*\*\* Safety surfacing area \* Max fall height| \*\* Total height



NRO882 \*100cm \*\*397cm \*\*\*182.1m²



NRO882





## Long line

Physical: the lengthy glide through the air adds to the thrill and trains spatial awareness, trunk stability and upperbody muscles. All this helps support the child's physical self esteem, making e.g. positive risk taking easier.



## PUR covered rope

Physical: firm grip when spinning and hanging in arms. Arm muscles developed when holding tight.







## Double line

Social-Emotional: the possibility to glide with a companion or have friendly competitions supports turn taking and cooperation skills. Cognitive: the speed may differ between the two lines. Figuring out the reason behind this (weight, speed,

force etc.) trains logical thinking.





# Seat

Physical: balance when sitting or standing. The sense of balance is important for instance for being able to sit still.

Social-Emotional: negotiation and turntaking when deciding who should sit here.

NRO882



PHYSICAL Joy of movement: motor skills, muscle, cardio and bone density



SOCIAL-EMOTIONAL Joy of being together: teamwork, tolerance and sense of belonging



COGNITIVE
Joy of learning:
curiosity, understanding of causal
relationships and knowledge of the world



CREATIVE Joy of creating: co-creation and experimenting with materials



#### BALANCE

To balance is to stay upright when walking or standing on a surface that makes this challenging (e.g. a wobbly, inclined, or narrow surface).



### HANG IN ARMS

To hang in arms is the act of carrying the body with the hands or arms, possibly to traverse to another platform or play item.



### SENSORY

To sense is the act of taking in information with the sensory system: seeing, feeling, hearing or sensing with the body.



#### BOUNCE

To bounce is the act of bouncing on a responsive, flexible, elastic or tensile surface.



#### UMP

To jump is the act of jumping up or down on a hard surface.



#### SLIDE

To slide is the act of moving fast downwards seated on a slide.



#### CLIMB

To climb is the act of moving upwards, crosscoordinating arms and legs, on a vertical or inclined surface or net.



#### PULL

To pull is the act of pulling an item towards you or you towards an item with one or both hands, or possibly using the entire body.



#### OCIALIZE

To socialize is the act of meeting, communicating or cooperating in an activity that stimulates and facilitates social interaction.



#### CONSTRUCT

To construct is the act of creating new patterns, shifting items or materials to new positions or constructing with materials that can be transformed or manipulated.



#### PUSH

To push is the act of pushing an item away from you with one or both hands, possibly with the entire body.



#### SPIN

To spin involves a fast, repeated horizontal or vertical turn of the body on a piece of equipment that facilitates the movement.



### CRAWL

To crawl is the movement of moving forwards or backwards, cross-coordinating arms and legs, on a horizontal or slightly inclined surface.



#### ROCK

To rock is the action of rocking back and forth, or sideways, on e.g. a piece of spring equipment.



#### SWAY

To sway is the movement of swaying back and forth, or around, lying, seated or possibly standing, in a pendulant or circular movement, e.g. on a hammock or on a rope.



#### DRAMATIC PLAY

Dramatic play is motivated through play items that stage a frame, place or environment for acting out make believe or role play scenarios.



### ROTATE

To rotate involves a vertical or horizontal slower paced turn of the body, facilitated by a piece of equipment.



### SWING

To swing is the movement of swinging back and forth, or in circular movement, seated, standing or lying, in an unhindered arc.



#### **GLIDE**

To glide is the act of moving from one point to another without shifting the feet, in a horizontal or vertical movement, in a seated, lying or standing position, letting gravity do the work.



## **RULES PLAY**

Rules play is motivated through play items that suggest games-with-rules, cooperation and team work, e.g. tic-tac-toe, timers or ball games.



#### WONDER

To wonder is motivated through play items that make children need and use their logical, abstract or creative thinking skills, as well as their memory.